

San Diego Housing Commission (SDHC) Fiscal Year (FY) 2024 Proposed Budget (July 1, 2023 – June 30, 2024) Housing Authority of the City of San Diego Agenda Item #1 June 12, 2023

Suket Dayal
Executive Vice President of Business Administration and
Chief Financial Officer
San Diego Housing Commission

Christelle Van Der Windt Vice President of Financial Operations Financial Services Department





# SDHC – FY 2024 Proposed Budget Agenda

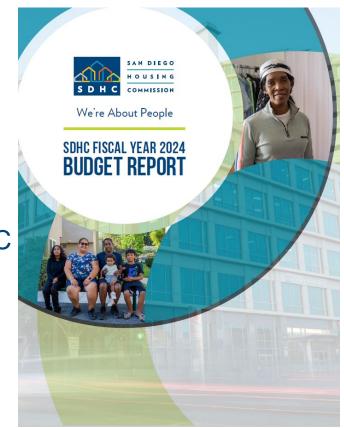
- Section 1 Overview
- Section 2 Objectives, Deliverables and Uses of Funds
- Section 3 Sources of Funds

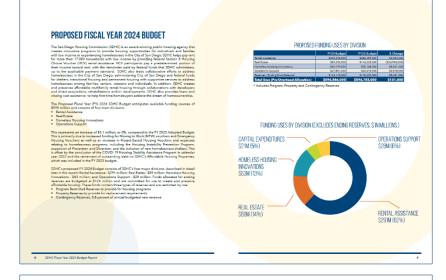




Introduction

- Budget Report
  - Funding Sources and Uses
  - Program Objectives
  - Budget Process
  - Narrative Description of SDHC
     Divisions and Programs
  - Personal Stories of Program Impacts











## SDHC FY 2024 Proposed Budget Section 1 – Overview





### SDHC – FY 2024 Proposed Budget Overview

## **\$595 Million in Total Funding Sources**

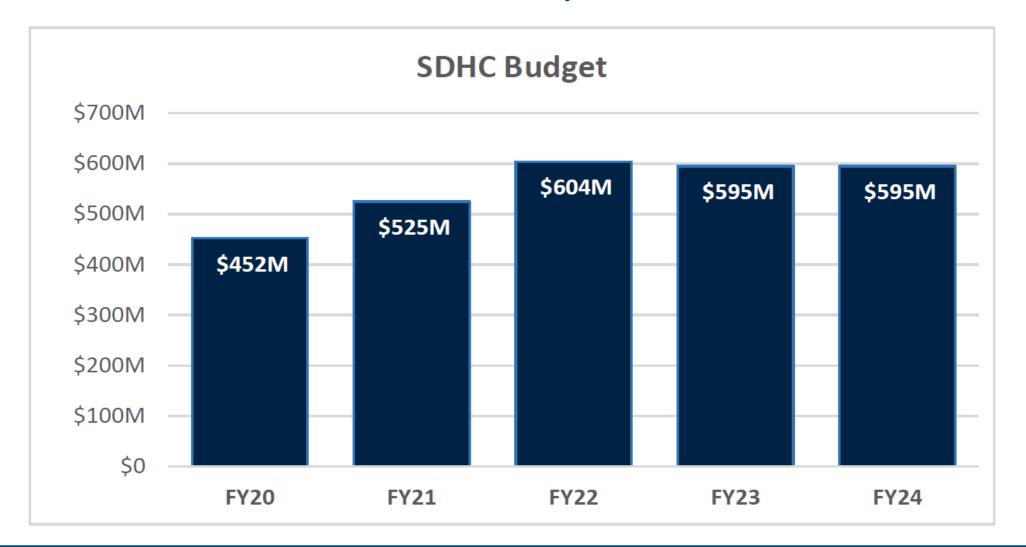


SDHC Headquarters 1122 Broadway Downtown San Diego





## SDHC – FY 2024 Proposed Budget Trend Analysis







## SDHC FY 2024 Proposed Budget Section 2 – Objectives, Deliverables and Uses of Funds





## SDHC – FY 2024 Proposed Budget Objectives, Deliverables and Uses of Funds

### Provide Rental Assistance to Households with Low Income:

- Dedicate \$232.6 million to assist more than 17,000 households.
- Assist 500 households by allocating more than \$10 million to the Emergency Housing Voucher Program.
- Lease 449 new Project-Based Voucher units for households with low income or experiencing homelessness in Fiscal Year 2024.
- Help families to become more financially selfreliant through the SDHC Achievement Academy, a learning and resource center.



Jessica and her family Emergency Housing Voucher Participants





# SDHC – FY 2024 Proposed Budget Objectives, Deliverables and Uses of Funds (Continued)

### Create and Preserve Affordable Housing:

- Award up to \$29 million to developers to create 290 new permanent affordable housing units.
- Allocate \$14 million toward the acquisition of affordable housing properties.
- Continue to own and/or manage 4,120 affordable housing units in the City of San Diego.
- Invest \$7 million to rehabilitate up to 800 SDHC-owned units.
- Dedicate \$4.5 million to help up to 35 households become first-time homebuyers.
- Award \$2 million to San Diegans for the creation of up to 8 Accessory Dwelling Units.



Mathew Amanecer Apartments resident





## SDHC – FY 2024 Proposed Budget Objectives, Deliverables and Uses of Funds (Continued)

#### Address Homelessness:

- Further the goals of the Community Action Plan on Homelessness for the City of San Diego by allocating \$5.5 million in Rapid Rehousing, \$2.1 million for the Homeless Response Center, and \$3.4 million for other Supportive Services programs.
- Continue to grow HOUSING FIRST SAN DIEGO with \$4.2 million toward Landlord Engagement, up to \$4 million toward Housing Instability Prevention Program (HIPP), and \$4.9 million for Prevention and Diversion.
- Administer \$15.9 million toward Bridge Shelters, \$14.7 million toward Interim Shelters, and \$4.4 million for Continuum of Care Permanent Supportive Housing.

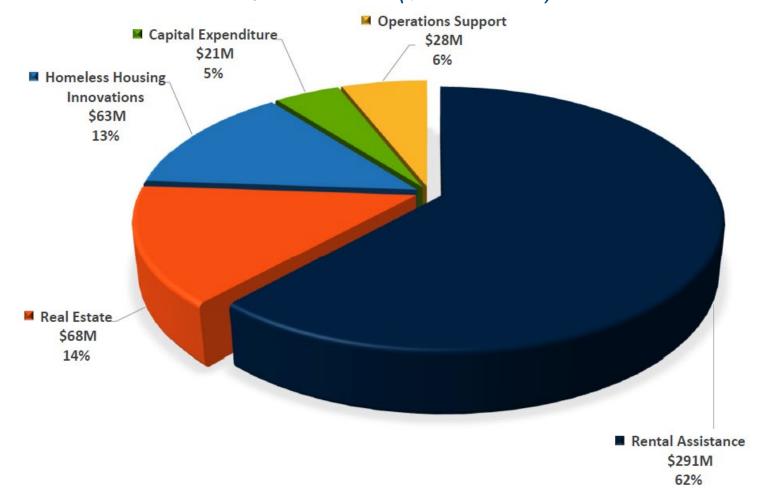


Carmel
Housing Instability Prevention Program Participant





## SDHC – FY 2024 Proposed Budget Funding Uses by Division (Excluding Ending Reserves) \$471 Million (\$ in Millions)







# SDHC – FY 2024 Proposed Budget Funding Uses by Fiscal Year

	FY24 Budget	FY23 Budget	\$ Change	% Change
Personnel Costs	\$53,696,000	\$47,460,000	\$6,236,000	13%
Non-Personnel Costs				
Housing Program Expense	353,023,000	341,932,000	11,091,000	3%
Property Expense, Professional Services, Supplies and Other	42,763,000	66,225,000	(23,462,000)	(35%)
Capital Expenditures	21,291,000	23,506,000	(2,215,000)	(9%)
Non-Personnel Costs Total	417,077,000	431,663,000	(14,586,000)	(3%)
Total Uses (excluding Ending Fund Balance)	\$470,773,000	\$479,123,000	(\$8,350,000)	(2%)





## SDHC – FY 2024 Proposed Budget Summary – Staffing by Division

SDHC Major Division	FY 24 Budget	FY 23 Budget	Change
Homeless Housing Innovations	58	39	19
Operations Support	101	98	3
Real Estate	105	102	3
Rental Assistance	131	127	4
Total Full-Time Equivalents	395	366	29





# SDHC FY 2024 Proposed Budget Section 3 – Sources of Funds





# SDHC – FY 2024 Proposed Budget Funding Sources Available

	FY24	FY23	FY24 vs FY23 Budget	
	Budget	Budget	\$ Variance	% Variance
FEDERAL				
Section 8/MTW	\$315,722,000	\$306,562,000	\$9,160,000	3%
HOME	26,542,000	20,785,000	5,757,000	28%
Housing Innovation Funds	8,731,000	6,683,000	2,048,000	31%
CDBG	859,000	2,164,000	(1,305,000)	(60%)
Other Federal Funds	82,000	80,000	2,000	3%
TOTAL FEDERAL	351,936,000	336,274,000	15,662,000	5%
LOCAL	45.050.000			
SDHC Real Estate	45,050,000	41,427,000	3,623,000	9%
Affordable Housing Fund	5,816,000	7,459,000	(1,643,000)	(22%)
City General Funds and Other Local Funds	19,412,000	11,413,000	7,999,000	70%
Bond and Other Discretionary Local Funds	4,135,000	3,564,000	571,000	16%
TOTAL LOCAL	74,413,000	63,863,000	10,550,000	17%
TOTAL STATE	29,500,000	31,622,000	(2,122,000)	(7%)
TOTAL NEW REVENUE	455,849,000	431,759,000	24,090,000	6%
CONTINGENCY RESERVES *	15,955,000	15,112,000	843,000	6%
CONTINGENCY RESERVES	13,333,000	13,112,000	043,000	070
PROGRAM AND PROPERTY RESERVES	123,082,000	147,884,000	(24,802,000)	(17%)
TOTAL PROBLEM STANDS	400.000.000	452 000	(22.050.000)	(4.50/)
TOTAL BEGINNING FUND BALANCE	139,037,000	162,996,000	(23,959,000)	(15%)
TOTAL SOURCES OF FUNDS	\$594,886,000	\$594,755,000	\$131,000	0%
* 3.5% Contingency Reserve				

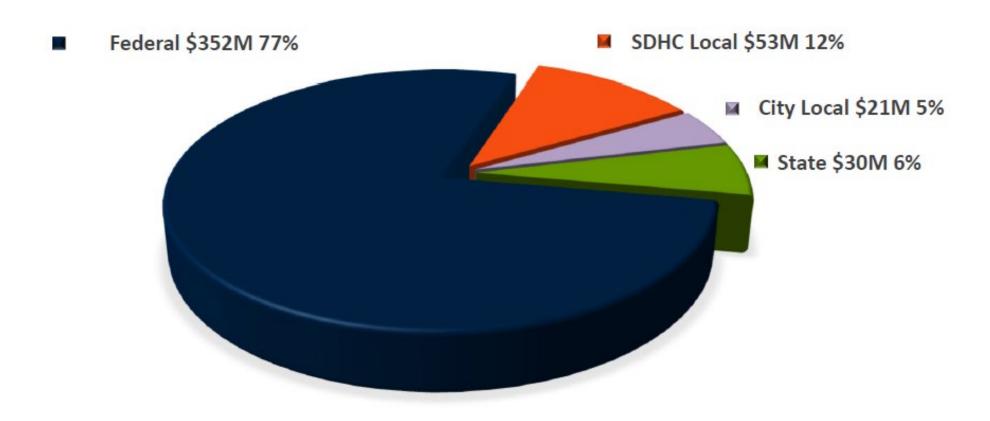
<sup>\* 3.5%</sup> Contingency Reserve





New Revenue by Major Category (\$ in Millions)

FY 2024 New Revenue Total: \$456M







## **Approval Request**

FY 2024 Budget - \$595 Million







Rental Assistance



Creating Affordable Housing



Homelessness Solutions



